

Garage Door and Entrance Gate Operators

Compatible operator solutions from Europe's no. 1







Hörmann brand quality	4
Hörmann BiSecur radio system	6
Garage door operator quality features	10
Garage door operator SupraMatic	12
Garage door operator ProMatic	14
Automatic door locking	16
Entrance gate operator quality features	18
Hinged gate operator RotaMatic	20
Hinged gate operator DTU 250	22
Hinged gate operator DTH 700	23
Sliding gate operator LineaMatic	24
Sliding gate operator STA 400	25
Accessories	26
Dimensions and fitting data	38
Programme overview	46

For more information on garage door and entrance gate operators and other high-quality Hörmann products, visit **www.hormann.co.uk**.

Some of the doors shown are equipped with optional extras and do not always correspond to our standard models.

The surface finishes and colours shown are subject to the limitations of the printing process and cannot be regarded as binding.

All rights reserved. No part may be reproduced without our prior permission. Subject to changes.

Hörmann brand quality

Reliable and oriented towards the future



"A good reputation must be earned." (August Hörmann)

In line with the founder's philosophy, the Hörmann brand today is a true promise of quality. The family-owned company has over 75 years of experience in door and operator construction and with sales of over 20 million doors, is no. 1 in Europe. This makes a Hörmann operator a reassuring purchase.









Made in Germany

All doors and operator components are developed and manufactured by Hörmann. Our highly qualified employees work intensively on new products, continual further developments and improvement to detail. Patents and unique products on the market are the result of this. Endurance tests under real conditions ensure mature series products with Hörmann quality.

An eye on the future

Hörmann would like to set a positive example. This is why, from 2013 onwards, the company will obtain up to 40 % of its required energy from green sources and will continue to increase this percentage. At the same time, many tonnes of CO_2 are saved each year thanks to the introduction of an intelligent and certified energy management system. And last but not least, Hörmann also offers products for sustainable construction.

Certified brand quality

At Hörmann, doors and operators are perfectly matched to each other and are approved and certified by independent established institutions for your safety. They are manufactured in Germany according to the DIN EN 9001 quality management system and fulfil all the requirements of European standard 13241-1.

Long-term performance

Thanks to excellent technical solutions and uncompromising quality assurance, you receive a 5-year warranty on all Hörmann garage door operators.

* The complete warranty conditions can be found at: www.hoermann.com

Hörmann BiSecur

The modern radio system for garage door and entrance gate operators





Convenient and safe with bi-directional radio technology

Our bi-directional, high-security BiSecur radio system is based on future-oriented technology that allows you to conveniently and safely operate garage doors, entrance gates, lights and much more. Functions are operated using exclusive hand transmitters. Inquiry of the door position is an especially convenient feature: you can see if your door is open or closed at the press of a button.





RUB EMSEC RUHR-UNIVERSITÄT BOCHUM Prol. Dr.-Ing. Christot Paar ID 2]607, Ruhr-Universitä Bochum Universitäesit, 150, 44801 Bochum ZERTIFIKAT ann KG A winst! 33803 Steinhagen Mich Autrager t die Funk-P es Sicherhel en folgende Seitenkanal Angriffe J.W des Zeitverhaltens (Timing Analysis) nit ! fat 28 rauches (Differential Pow 12.855 Re Eigen malster werbt et Ordmung) mit 1 - 50 4 059 men det Pristungen kommen writte ocreaen wilt werden. Die volkogende innylensenderui witsmodols kann damit als sicher green die heten. Schenkand-Angriffe angewhen werde Ergebnis der Prüfung sid



Certified security with a stable and interference-free range

The newly developed, extremely secure BiSecur encryption protocol makes sure that no-one can copy your radio signal. Tested and certified by security experts at the Bochum University.

128-bit encryption

with the same high security level as in online banking

Innovative technology in an elegant package

The new, exclusive BiSecur hand transmitters are set apart by a black or white high-gloss surface in a piano lacquer look, as well as by an elegant shape that fits easily in the palm of your hand.


Hörmann's BiSecur hand transmitters have been awarded a design prize by an international jury.

A complete overview of BiSecur hand transmitters can be found starting on page 30.

Convenient inquiry of the door position

Convenient and safe with bi-directional radio technology



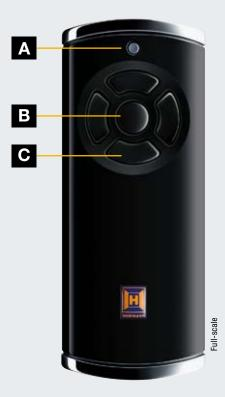


Convenient inquiry of the door position

You no longer have to go out in all kinds of weather to check that your garage door is closed. At the press of a button on your HS 5 BS hand transmitter, the coloured LED shows you if your garage door is open or closed. Press the button again to close the door.







With the HS 5 BS hand transmitter, you can check whether your door is open at the press of a button.

A Multicolour LED

Shows the position of the door and radio transmission.

Inquiry button

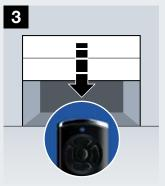
To query the door position, simply press the inquiry button and then press the function button. The LED shows if the door is open or closed.

G 4 function buttons

To operate 4 door functions, e.g. Open / Close. Hörmann garage door and entrance gate operators with a radio frequency of 868 MHz (year of manufacture 2005 – 2011) can still be operated.*









Inquiry of the door position

To check whether the door is closed, press the inquiry button on the HS 5 BS and then press the function button to open the door. The LED is illuminated in orange.

Door position reporting

² The LED will flash in red if the door is still open. A closed door is indicated by a green LED.

Convenient closing with automatic door position reporting

3 You can close your door by pressing the function button once more. **Note:** An additional photocell is required if the door is not within view.

⁴ The green LED then indicates that your door is closed.

* Querying the door position is not possible here.

Three good reasons to try Hörmann

Garage door operator quality features



Only from Hörmann

Arrestor kit

Burglars have a tough time when it comes to Hörmann automatic garage doors: When the garage door is closed, the door security kit automatically engages in the guide rail stop, immediately locking and securing it against forced opening. This lock is purely mechanical and in contrast to operators from other manufacturers, effective even in the event of a power failure.



Take a look at the video at: www.hormann.co.uk

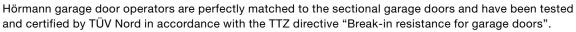
Automatic cut-out

The reliable automatic safety cut-out securely stops the door if it encounters an obstacle. For even more protection and safety, we recommend fitting a non-contact photocell. This is a standard feature in the Hörmann SupraMatic P operator.

Soft start and soft stop

Your door opens and closes quietly and smoothly. The start and stop phases can be individually set for your garage door. This protects your garage door, allowing you to enjoy it for years to come.









SupraMatic operator

You can enter faster and more safely with the SupraMatic operator when combined with a Hörmann sectional garage door. An opening speed up to 50 % faster means more safety and less stress on high-traffic streets.



Compare the opening speed of the SupraMatic operator with conventional operators – and take a look at our video at: www.hormann.co.uk



SupraMatic garage door operator

The supra-fast operator with an array of additional functions.







As standard with black HS 5 BS and HSE 2 BS hand transmitters.

With the combination of speed and convenience, your garage door opens faster, allowing quicker access from the street into your garage. You can switch the garage lighting on and off with a button on your hand transmitter And you will wonder how you ever lived without the convenience functions, such as the additional opening height to ventilate your garage. The brushed aluminium operator housing also has a very elegant appearance.

Low power consumption in standby of less than 1 watt



Convenient inquiry of the door position *II NEW*

You can use the standard HS 5 BS hand transmitter at any time to check that your garage door is closed.



Faster door opening

An up to 50 % faster opening speed gets you inside your garage sooner.



Additional opening setting

With an adjustable opening option, you can ventilate your garage without completely opening the door.

Halogen lighting can be switched on/off separately

The operator lighting can be switched on and off separately, via your hand transmitter or the IT 3b optional internal push-button unit. Optionally available as an LED reflector lamp.



Easy-to-use programming *II NEW*

All of the operator functions can be set very easily by entering a two-digit number.



High security

The standard EL 101 photocell for the SupraMatic P immediately detects persons and objects. Families with children especially appreciate this level of safety.

SupraMatic E

Pull and push force: 650 N Peak force: 800 N Opening speed: max. 22 cm/s. Door width: up to 5500 mm (max. 13.75 m² door surface)

SupraMatic P

incl. photocell Pull and push force: 750 N Peak force: 1000 N Opening speed: max. 22 cm/s. Door width: up to 6000 mm (max. 15 m² door surface) For heavy timber doors and doors with wicket doors.

SupraMatic H / HD

For collective and underground garages. Your Hörmann dealer would be pleased to assist you.

ProMatic garage door operator

Reliable function at an attractive price













ProMatic As standard with two black HSE 2 BS hand transmitters

ProMatic garage door operators feature the same proven Hörmann technology as all Hörmann premium operators. This guarantees reliable function – at an attractive price. Even in a garage without a mains connection, you can enjoy the comfort and convenience of an operator. The ProMatic Akku makes it possible. Easy to transport, it can be recharged in a matter of hours.



Optional inquiry of the door position

You can use the optional HS 5 BS hand transmitter at any time to check that your garage door is closed. This is not available with the ProMatic Akku.



ProMatic Akku

A convenient solution for garages without a power connection. Similar to the recharging of a mobile phone, the battery is simply connected to a power outlet using the supplied charger.

Easy overnight recharging

A practical carrying handle and its light weight make it easy to transport the battery for charging. The solar module makes charging even more convenient.



Solar module (optional)

A practical extension to ProMatic Akku takes over battery charging. Delivery includes fitting material, 10 m connecting lead and charge controller. Dimensions: 330 × 580 mm

ProMatic Akku As standard with two black HSE 2 BS hand transmitters.

- * Based on an average of 4 door cycles per day and an ambient temperature of 20° Celsius
- ** Depending on the charging state

ProMatic

Pull and push force: 600 N Peak force: 750 N Opening speed: max. 14 cm/s Door width: up to 5000 mm (max. 11 m² door surface)

ProMatic Akku

For garages without a power connection With 868 MHz fixed code (without door position inquiry) Pull and push force: 350 N Peak force: 400 N Opening speed: max. 13 cm/s Door width: up to 3000 mm (max. 8 m² door surface)

Battery

Operation period: approx. 40 days* Charging time: 5 – 10 hours** Weight: 8.8 kg Dimensions: 330 × 220 × 115 mm

Automatic door locking

Reliable and safe both day and night



Only from Hörmann

Automatic door locking in the operator boom

When the garage door is closed, the anti-lift kit automatically engages in the operator boom's stop, locks immediately and is secured against forced opening. This process is purely mechanical and thus also functions without a power supply!



Take a look at the video at: www.hormann.co.uk



2 Exceptionally flat boom

An exceptionally flat boom – only 30 mm high – means that operators are easy to fit to any commercially available garage door and are therefore also ideal for retrofitting.

Emergency release from inside

To conveniently open the door from the inside in the event of a power failure.

Universal fitting bracket


Fits all commercially available up-and-over and sectional doors.

Maintenance-free toothed belt

Reinforced with aramid fibres, the Kevlar toothed belt is particularly tear-resistant and quietrunning. It does not require grease or lubricants, providing an important advantage over chain or spindle operators.

6 Automatic belt tension

A strong spring mechanism always tensions the toothed belt automatically, thus ensuring uniform, smooth running. As standard with all Hörmann garage door operators



Compact unit

Hörmann's doors, operators and booms form a compact, permanently connected unit. Additional control units and exposed, movable connecting leads are not necessary.

Simple installation

Hörmann operators can be installed easily and quickly. Operator booms can be fastened to the ceiling individually thanks to variable suspensions. Operators can also be attached directly to the reinforced connection profile on the Hörmann sectional door (up to 3000 mm door width). Suspension from the garage ceiling is not necessary. An additional advantage: just one suspension is sufficient, even for long booms.

Centre installation

Centre installation of the operator rails on the door leaf results in uniform pull forces on the door. No canting, no wear, which is frequently the case with e.g. operators installed on one side.



Special track application for hinged garage doors

Thanks to simple assembly of the optional track application, retrofitting is also very easy.

Three good reasons to try Hörmann

Entrance gate operator quality features



Automatic cut-out

Hörmann entrance gate operators work reliably during all opening and closing phases. The gate stops immediately if it encounters an obstacle. Non-contact photocells to detect persons or objects provide additional safety. They can be easily integrated in our elegant safety key switch post (see p. 37) and placed near the entrance to monitor the area of travel of your hinged or sliding gate.

Soft start and soft stop


Hörmann entrance gate operators open quietly and reliably. The gate opens without a jolt and gently brakes before fully closing. This protects the gate and operator and does not disturb your neighbours.



Tested safety

Hörmann entrance gate operators work safely during all opening and closing phases. The operating forces for common door sizes and fitting situations have been tested and certified by TÜV in accordance with DIN EN 13241-1.







Top quality

High-quality entrance gate operators from Hörmann are decidedly robust, ensuring that they can remain in good mechanical condition over the long run. Weather-resistant and lasting material ensures long-term function. Our RotaMatic version also comes with integral heating for use in especially cold regions.



Hinged gate operator RotaMatic

A streamlined operator with an elegant appearance











As standard with a black HS 4 BS hand transmitter

Thanks to its modern, slimline design, Hörmann's RotaMatic hinged gate operator is the perfect partner for your beautiful hinged gate. Just like the design, the functional and safety features are also exemplary. You can enjoy the convenience of an operator even if there is no direct connection to the mains supply with the RotaMatic Akku.



RotaMatic operators also come in an SK version (including one-way photocell and yellow warning light) for more safety when entering and leaving the property.



RotaMatic and RotaMatic P / PL hinged gate operators work with the extremely secure and certified BiSecur radio system. Querying the door position is not possible.



RotaMatic Akku

For entrance gates without a power connection. Its battery is easy to transport and can be charged in a matter of hours, e.g. overnight.



Solar module (optional)

An optional solar module makes the system completely independent of the mains supply. Delivery includes fitting material, 10 m connecting lead and charge controller. Dimensions: 330 × 580 mm





Sound-absorbing seal (optional)

The operating forces for many gate sizes and fitting situations using RotaMatic operators with optional sound-absorbing seal have been tested and certified by TÜV.

Electric lock (optional)

Hinged gates are subjected to enormous forces under high wind loads. An additional electric lock secures it from being blown open.

RotaMatic

Gate leaf width: max. 2500 mm Gate leaf height: max. 2000 mm Weight: max. 220 kg

RotaMatic P

Gate leaf width: max. 2500 mm Gate leaf height: max. 2000 mm Weight: max. 400 kg

RotaMatic PL

Gate leaf width: max. 4000 mm Gate leaf height: max. 2000 mm Weight: max. 400 kg

RotaMatic Akku

With 868 MHz fixed code Gate leaf width: max. 2500 mm Gate leaf height: max. 2000 mm Weight: max. 120 kg

Battery

Integrated in a lockable control cabinet Operation period: approx. 30 days* Charging time: 5 – 10 hours** Weight: 8.8 kg Dimensions: 320 × 220 × 115 mm

- * Based on an average of 4 door cycles per day and an ambient temperature of 20° Celsius
- ** Depending on the charging state

Optional accessories

- Electric lock (recommended from a leaf width of 1500 mm)
- Sound-absorbing seal
- HNA emergency battery
- HSK 3 lockable emergency release
- Integral heating for colder regions (down to -35°C)
- Track variants for special fitting situations.

DTU 250 underground hinged gate operator

An almost invisible operator for elegant gates



The underground operator DTU 250 is an almost invisible and space-saving solution for use in private areas. We recommend floor fitting to create especially elegant gates.



DTU 250

Gate leaf width: max. 2500 mm Gate leaf height: max. 2500 mm Weight: max. 500 kg

The radio system must be ordered separately for this operator. Technical clarification is also required. Please contact your Hörmann dealer.

Hinged gate operator DTH 700

An especially robust and powerful operator



Hörmann's DTH 700 operator is especially robust and powerful. For use in private and commercial applications.

DTH 700

Gate leaf weight: max. 7000 mm Gate leaf height: max. 2500 mm Weight: max. 1000 kg

The radio system must be ordered separately for this operator. Technical clarification is also required. Please contact your Hörmann dealer.

Sliding gate operator LineaMatic

A compact and reliable operator



The scope of delivery for the complete LineaMatic SK system includes a one-way photocell and yellow LED warning light that can be fitted to a wall or post.

LineaMatic

Gate leaf width: max. 6000 mm Gate leaf height: max. 2000 mm Weight: max. 300 kg Self-supporting 250 kg

LineaMatic P

Gate leaf width: max. 8000 mm Gate leaf height: max. 2000 mm Weight: max. 500 kg Self-supporting 400 kg

LineaMatic H

Gate leaf width: max. 10000 mm Gate leaf height: max. 3000 mm Weight: max. 800 kg Self-supporting 600 kg

Highlights of the sliding gate operator LineaMatic include its compact, height-adjustable housing made of zinc diecast and glass-fibre reinforced plastic, as well as its reliable operator electronics.



As standard with a black HS 4 BS hand transmitter



The LineaMatic sliding gate operator works with the extremely secure and certified BiSecur radio system. Querying the door position is not possible.

Sliding gate operator STA 400

For large and heavy doors



The sliding gate operator STA 400 is specifically designed for large gates. The matching control B460 FU ensures precise gate travel and smooth stopping.

STA 400

Gate leaf width: max. 17000 mm Gate leaf height: max. 3000 mm Weight: max. 2500 kg Self-supporting 1800 kg

The radio system must be ordered separately for this operator. Technical clarification is also required. Please contact your Hörmann dealer.

Innovative technology in an elegant package



The new BiSecur hand transmitters







HS 5 BS

hand transmitter *II NEW* 4 button functions plus inquiry button available in black and white; full scope of function only with SupraMatic and ProMatic operators.



HSE 2 BS hand transmitter // NEW 2 button functions incl. key ring, available in black and white



HS 4 BS hand transmitter // NEW 4 button functions only available in black



HS 1 BS hand transmitter // NEW 1 button function only available in black With black or white* glossy surface in a piano lacquer look

Interference-resistant radio signal

Exclusive design

with a stable range.

128-bit encryption

with the same high security level as in online banking

Simple transmission of coding

between hand transmitters.

Impact-resistant

due to a permanently fixed antenna.

Especially long battery service life

under normal conditions, with common AAA batteries.**

Backwards compatible to the radio frequency 868 MHz

All Hörmann operators with a radio frequency of 868 MHz (year of manufacture 2005 – 2011) can still be used with the new BiSecur control elements.***

* Not available for HS 4 BS and HS 1 BS

** Only for HS 5 BS, HS 4 BS and HS 1 BS

***Querying the door position is not possible here.

Illustration on left: Enlarged illustration of a white HS 5 BS hand transmitter with optional table stand.

Mobile radio accessories

for every situation





Operate your entrance gate or garage door with a mobile radio transmitter that is as easy to use as your TV remote control. You decide whether you would like a hand transmitter that remains in the vehicle or one to keep on your key ring.



With Hörmann, everything fits together. With just one hand transmitter you can operate your garage door, as well as your Hörmann entrance gate operator.



HSD 2-A BS hand transmitter Aluminium look, 2 button functions, can also be used as a key ring HSD 2-C BS High-gloss chrome, 2 button functions, can also be used as a key ring



HSP 4 BS hand transmitter 4 button functions, with button lock-out, incl. key ring



HSZ 1 BS hand transmitter One button function, for insertion in vehicle cigarette lighter HSZ 2 BS 2 button functions, for insertion in vehicle cigarette lighter



HF 22 BS radio set Consisting of an HSZ 2 BS hand transmitter and HET 2 BS receiver

You can still use the practical HSZ 2 BS hand transmitter even if you do not have a Hörmann operator or if your operator does not work with the 868 MHz radio frequency. The HF 22 BS radio set easily converts your operator, allowing you to use all the advantages of the HSZ 2 BS.



HER 1 receiver

A receiver (1, 2 or 4-channel) is needed to operate an additional external light or a garage door (of other make) using Hörmann radio accessories.



HSZ hand transmitter

The inexpensive alternative to expensive homelink systems: integrated in an inconspicuous spot in your car. Inserted in the vehicle's cigarette lighter, the hand transmitter HSZ is easily accessible and convenient to operate.




Simple code transmission

Your individual hand transmitter coding can be easily transmitted to another hand transmitter.

Stationary radio accessories

For outside and inside





You decide how to automatically operate your garage door or entrance gate: using a code or transponder technology. The classic way with a key or via a distinctive fingerprint – the choice is yours!



FCT 3 BS radio code switch // NEW For 3 functions with illuminated buttons



FCT 10 BS radio code switch // NEW For 10 functions with illuminated buttons and protective cover

FFL 12 BS radio finger-scan // NEW For 3 functions and up to 12 finger prints



FIT 2 radio internal push button For 2 operators or operator functions



Recessed radio transmitter

For two functions, in conjunction with a commercially available recessed switch. For central installation in a hallway/living room within sight of the garage door.

HSU 2: for all commercially available switch boxes with 55 mm Ø connection to the house mains supply FUS 2: incl. 9 V battery/connection option for voltages up to 24 V (not shown).

With 868 MHz fixed code



Radio code switch

Open your garage easily by entering a personal code. No hand transmitter required!

Stationary, convenient accessories

for outside





CTR 1d / CTR 3d code switch For 1 or 3 functions with hinged protective cover.




CTR 1b / CTR 3b code switch For 1 or 3 functions, with illuminated buttons and weatherresistant membrane keypad.



CTV 1 / CTV 3 code switch For 1 or 3 functions, especially robust, protected against vandalism.



FL 12 / FL 100 finger-scan For 2 functions, to open the garage door via a fingerprint. Can store 12 or 100 fingerprints, respectively.



TTR 100 / TTR 1000 transponder key switch For 1 function with 2 keys (more on request) for up to 12 / 100 / 1000 keys.



IT 1 internal push button With impulse button to open and close the door (for ProMatic, SupraMatic and ProMatic Akku).



IT 1b internal push button

You can conveniently open the door by pushing the large, illuminated button on the IT 1b (for ProMatic and SupraMatic).



IT 3b internal push button

Along with a large illuminated button for conveniently opening the door, the internal push button IT 3b has two additional buttons. These can be used to control the operator light and completely switch off the radio-control system for the operator, e.g. while you are away on holiday (for SupraMatic).



PB 3 internal push button

With illuminated impulse button to open or close the door, button for garage light and button to switch off the radio system (for SupraMatic).

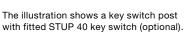


STUP 40 / STAP 40 key switch In recessed and surface-mounted versions, including 3 keys.



ESU 40 / ESA 40 key switch In recessed and surface-mounted versions, including 3 keys.







Key switch post STS 1

The key switch post STS is available with one or two adapters for command units (must be ordered separately). You can install a transponder key switch TTR 100 and TTR 1000, radio code switch FCT 10b or code switch CTR 1 or 3. The post is stove-enamelled in White aluminium (RAL 9006), the cover and base in Slate grey (RAL 7015). Protected for outdoor use in accordance with IP 44. Height: 1250 mm, base diameter: 300 mm.

Everything for emergencies

Innovative ideas for comfort and security



Hörmann products are always a bit more sophisticated. Many useful details make it easier to operate your door with increased security. Photocells effectively secure your garage door, families with children especially appreciate this level of safety. Thanks to the option of an emergency battery, you can reliably open your door even after a power failure.



Emergency battery HNA for garage door operators

With this emergency power supply, you can bypass network power failures for up to 18 hours and max. 5 door cycles. The emergency battery recharges itself during normal operation. Emergency batteries can be added to all current Hörmann garage door operators.



HNA Outdoor emergency battery for entrance gate operators

The RotaMatic hinged gate operator and LineaMatic sliding gate operator can also be equipped with an emergency power supply to bridge power failures. It can be universally fitted to the wall or floor.



Additional emergency release

For garages without a second entrance, we offer you the following options to open the door from the outside in case of emergency (e.g. power failure):

For sectional doors without a handle

Emergency release lock with round cylinder (cannot be integrated in the home locking system) or emergency release handle in a choice of 8 styles, including lock (can be integrated in the home locking system).

For up-and-over doors and sectional doors with a handle Emergency release (not shown)

Photocell

Hörmann's reliable one-way photocell systems immediately stop the gate if the light beam is interrupted. They can be directly fitted to the door or integrated in STL key switch posts.


Warning light

A warning light on your entrance gate provides you with extra security day and night, as each gate cycle is accompanied by a visual signal. As standard with RotaMatic SK and LineaMatic SK incl. one-way photocell.



Light and safety accessories

Technology for entrance gates



Hörmann key switch post sets are made of weather-resistant, anodised aluminium, offering both advantages in a single product. The posts can be individually equipped using variable inserts for photocells and LED light modules that match the Slate grey (RAL 7015) plastic covers.

More light and increased security for your entrance area



SLS light key switch post

The light key switch post SLS with an LED light module is available in heights of 550 mm and 1080 mm. The 1080 mm key switch post is also available with two LED light modules to improve the lighting in your entrance area.

SLS-K

with LED light module Height 550 mm

SLS-L with double LED light module Height 1080 mm

SLS-L with LED light module and design screen Height 1080 mm



LED light modules

You can choose between a warm or neutral white light in the light modules. The optional aluminium design screen creates a special accent.



LED lighting for doors

An LED light strip with neutral white light puts your door and side door in the right light. The plug-in system can be shortened individually, making it a perfect fit for any door width. You can arrange the LED light strip at the lintel (top illustration) or bottom edge of the door leaf, LED spacing: 125 mm.



Safety key switch post STL

The 550-mm-high basic version is equipped with a photocell holder. The key switch posts can be optionally supplied with two photocells or a photocell and LED light module.

STL with optional photocell

STL with two optional photocells

STL

with optional photocell and LED light module

Dimensions and fitting data


SupraMatic, ProMatic

• = Standard

		BiSecur SupraMatic E	BiSecur SupraMatic P	BiSecur ProMatic	ProMatic Akku
Product description					
No. of parking spaces	i contra de la contra	●/max. 12	● / max. 25	●/max. 6	● / max. 2
Door cycles (Open / C		Max. 25	Max. 50	Max. 12	Max. 4
Suitable for:	Suitable for commercial use	-	-	-	-
	Doors with wicket doors / timber doors	-/•	•*/•	 – / ● Timber doors with max. 3.5 m door width and 9 m² door leaf surface 	-/-
	Door width up to max.	5500	6000 **	5000	3000
	Door leaf surface up to max.	13.75 m ²	15.00 m ²	11 m²	8 m²
Operator data	Motor		24 V DC	gear drive	1
	Mains voltage	230 V - 2	240 V AC	230 V - 240 V AC	See the fitting
	Power input	0.2	kW	0.2 kW	data
	Pull and push force	650 N	750 N	600 N	350 N
	Peak force	800 N	1000 N	750 N	400 N
	Opening speed	Approx. 22 cm/s	Approx. 22 cm/s	Approx. 14 cm/s	Approx. 13 cm/s
	Standby	< 1 watt	< 1 watt	<7 watts	< 0.1 watt
	Housing	Aluminium and plastic, galvanized steel base plate Plastic, galvanized steel base plate		d steel base plate	
	Temperature range	_20 °C to +60 °C15 °C to +45			–15 °C to +45 °C
	Protection category		Only for	dry rooms	
Control electronics	Impulse control	•	•	•	•
	Power limit	•	•	•	•
	Adjustable soft start and soft stop	•	•	•	•
	Display	Double 7-segment display		LED	LED
	Adjustable operator light and partial opening	•	•	-/ •	-
	Adjustable automatic timed closing	•	•	•	-
	Hold-open phase after activation	30–180 s	30 – 180 s	30 s	-
Equipment	Hand transmitter (868 MHz)	HS 5 BS 5-button hand transmitter (black)		2-button HSE 2 BS micro hand transmitter (black)	HS 4 BS
	Integral receiver (868 MHz)	Bi-directional 3-channel BS receiver		Bi-directional BS receiver	Fixed code receiver
	Control buttons	Next to the display on the operator cover		Control buttons in the operator cover	
	Photocell	-	●/EL 101	-	-
	High-speed opening	•	•	-	-
	Quick release operated from inside	•	•	•	•
	Connecting lead with Euro plug	•	•	•	-
	Adjustable, integrated garage light/pre-set	●/1 r	ninute	● / with 2-minute light	● /with 30 s light
	Anti-lift kit for break-in resistance	•	•	•	•
	Universal installation bracket for up-and-over doors and sectional doors	•	•	•	•

 ** > 5500 mm only in conjunction with an FS 60 operator boom and fitting bracket

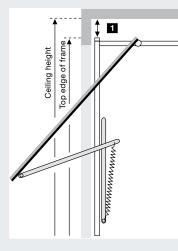
^{*} A photocell is required for doors with wicket doors



Type of boom	Overall length	Travel distance
K Short boom	3200	2475
Medium boom	3450	2725
Long boom	4125	3400

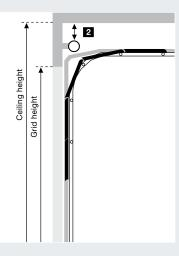
Воо	m applications for Hörmann garage doors	Height
Ø	Up-and-over garage doors (N80 and DF 98) Sectional garage doors with track application N Sectional garage doors with track application Z, L, H	Up to 2500 Up to 2250 Up to 2125
0	Up-and-over garage doors (N80 and DF 98) Sectional garage doors with track application N Sectional garage doors with track application Z, L, H	Up to 2750 Up to 2500 Up to 2375
0	Sectional garage doors with track application N, Z, L, H	Up to 3000

Note the travel distance for doors from other manufacturers!



Clearance for up-and-over garage doors

N80	0
N80, style 905, style 941 or with timber infill	15
DF 98, DF 95, DF 80	65



2 Clearance for sectional garage doors

galage acces	
With track application N ceiling height = grid height + 210	0
With track application H	0

3 Clearance for sectional garage doors

Ceiling height

Grid height

With track application Z ceiling height = grid height + 115	15
With track application L ceiling height = grid height + 115	15

1 3

Clearance for doors from other manufacturers

Dimensions and fitting data

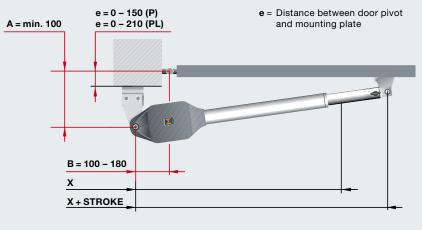
RotaMatic hinged gate operators

		 ⇐> BiSecur 	🚓 BiSecur	🚓 BiSecur	
		RotaMatic	RotaMatic P	RotaMatic PL	RotaMatic Akku
Product description					
No. of parking spaces		●/max. 6	●/max. 12	●/max. 12	●/max. 2
Gate cycles (Open / Clo	se) per day	Max. 12	Max. 25	Max. 25	Max. 5
Suitable for:	Suitable for commercial use	-	•	•	-
	Door height up to max.	2000 m	2000 mm	2000 mm	2000 m
	Max. leaf width	1000–2500 mm	1000–2500 mm	1500 – 4000 mm	1000 – 2500 mm
	Leaf weight up to max.	220 kg	400 kg	400 kg	120 kg
Operator data	Motor		24 V DC	gear drive	
	Mains voltage	23	80 V – 240 V AC, 50	Hz	See the fitting data
	Pull and push force	2000 N	2500 N	2500 N	1000 N
	Peak force	2200 N	2700 N	2700 N	1100 N
	Standby		< 7 watts		< 0.1 watt
	Housing	Aluminium / weather- resistant, glass- fibre reinforced plastic	Aluminium / zinc diecast / weather- resistant, glass- fibre reinforced plastic	Aluminium / zinc diecast / weather- resistant, glass- fibre reinforced plastic	Aluminium / weather- resistant, glass- fibre reinforced plastic
	Temperature range	–20 °C to +60 °C			–15 °C to +45 °C
	Protection category		IP	44	
Control electronics	Protection category (separate control housing)	IP 65	IP 65	IP 65	IP 65
	Impulse control	•	•	•	•
	Power limit	•	•	•	•
	Soft start and soft stop	•	•	•	•
	Adjustable automatic timed closing	•	•	•	•
	Number of lockable safety devices	2	2	2	1
End-of-travel position	Close	Can be	set with an integra	ted limit switch or e	end stop
	Open	F	Programmable (i.e. r	no end stop required	l!)
Equipment	Hand transmitter (868 MHz)	4	-button hand transr	mitter HS 4 BS (blac	:k)
	Receiver (868 MHz)	Uni-directional receiver HE 3 BiSecur for the impulse and partial opening functions (status message not possible). guide functions (status message function mess			Fixed code receiver for the impulse and partial opening functions (status message not possible).
	Photocell (only in versions 1 SK and 2 SK)	One-way photocell EL 301			-
	Warning light (only in versions 1 SK and 2 SK)	LED warning light SLK, yellow, for floor and wall fitting			

Mains connecting lead	230 V, NYY 3 × 1.5 mm ² (on-site)	
Motor cable	Connecting lead up to 10 m NYY 5 × 1.5 mm² (on-site)	
Additional connection cable	All cables underground NYY, e.g. 5 × 1.5 mm ²	
Electric lock connecting lead	NYY 3 × 1.5 mm ² (on-site) underground H07RN-F 2 × 1 mm ² on the door leaf	
Lay all cables separately!		



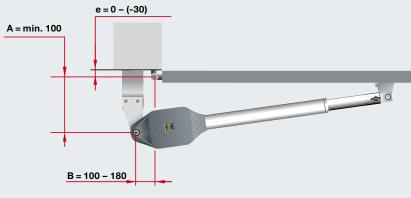
For Hörmann sales partners The planning program for hinged gate operators With the planning program, Hörmann supports you in planning and fitting your hinged gate operator.

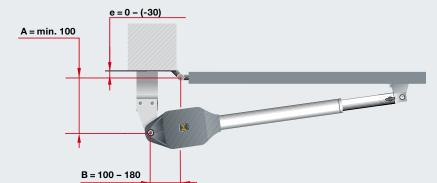


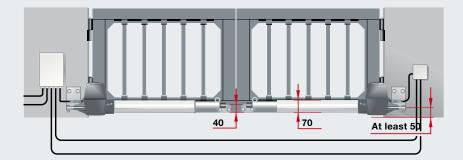
RotaMatic

Dimensions	x	x + stroke
RotaMatic / RotaMatic P	720	1120
RotaMatic PL	820	1320

To ensure optimum door travel, the maximum difference between the A dimension and the B dimension must be 40 mm.





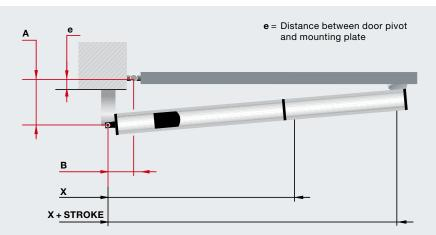


All illustrations and information with standard tracks, additional equipment features possible.

Dimensions and fitting data DTH 700, DTU 250 hinged gate operators

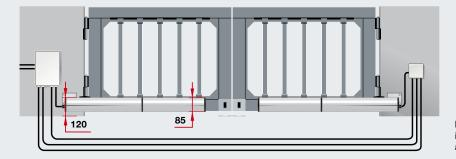
DTH 700 DTU 250 **Product description** No. of parking spaces •/max.12 ●/max. 12 Gate cycles (Open / Close) per day Max. 25 Max. 25 Suitable for: Suitable for commercial use • Door height up to max. 2500 mm 2500 mm Max. leaf width 7000 mm 2500 mm Leaf weight up to max. 1000 kg 500 kg Max. opening angle Standard _ 110° With special fitting set 140° _ **Further information** An electric lock and end stops An electric lock is required are required! for gates with partial infill! **Operator data** Motor Electro-hydraulic Electromechanical Mains voltage 230 V – 240 V AC, 50 Hz Pull and push force 3000 N 2500 N Peak force 3500 N 3000 N Standby < 10 watts < 10 watts Housing Weather-resistant aluminium Weather-resistant steel pan with housing stainless steel cover plate –20 °C to +60 °C Temperature range Protection category IP 55 IP 67 Protection category **Control electronics** IP 55 IP 67 (separate control housing) I two 7-segment displays Display I two 7-segment displays Power limit (adjustable) • • Soft stop (adjustable) • • Adjustable automatic timed closing • . Equipment Hand transmitter (868 MHz) Without remote control Receiver (868 MHz)

Mains connecting lead	230 V, NYY 3 × 1.5 mm² (on-site)	230 V, NYY 3 × 1.5 mm ² (on-site)
	230 V, N F F 3 X 1.5 mm² (on-site)	
Motor cable	230 V, NYY 5 × 1.5 mm ² (on-site)	230 V, NYY 5 × 1.5 mm² (on-site)
Additional connection cable	All cables underground NYY, e.g. 5×1.5 mm ²	All cables underground NYY, e.g. 5×1.5 mm ²
Electric lock connecting lead	NYY 3 × 1.5 mm ² underground H07RN-F 2 × 1 mm ² on the door leaf	NYY 3 × 1.5 mm ² underground H07RN-F 2 × 1 mm ² on the door leaf
Lay all cables separately!	·	<u> </u>

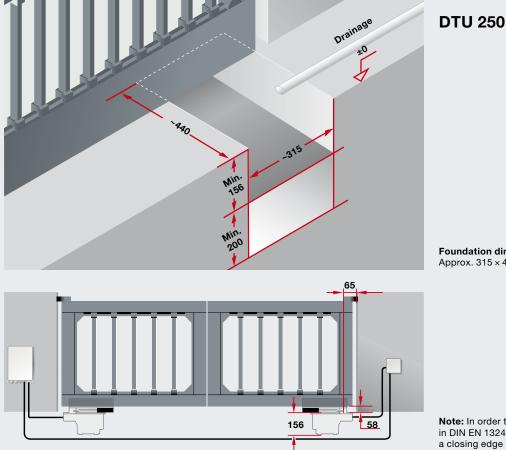


DTH 700

Opening angle	Α	В	е
90°	130	130	80
115°	100	120	50
125°	90	120	40
Dimensions	x x + stroke		
	700	960	



Note: In order to comply with the requirements in DIN EN 13241, we recommend using a closing edge safety device.



Foundation dimensions Approx. $315 \times 440 \times 200$

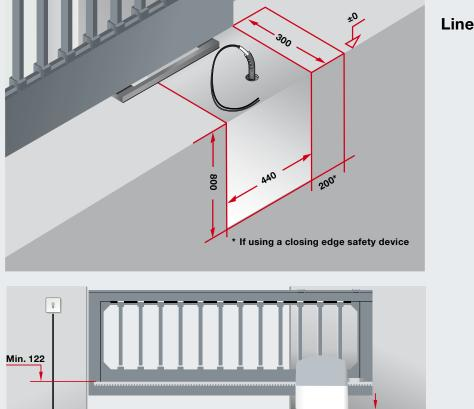
Note: In order to comply with the requirements in DIN EN 13241, we recommend using a closing edge safety device.

Dimensions and fitting data

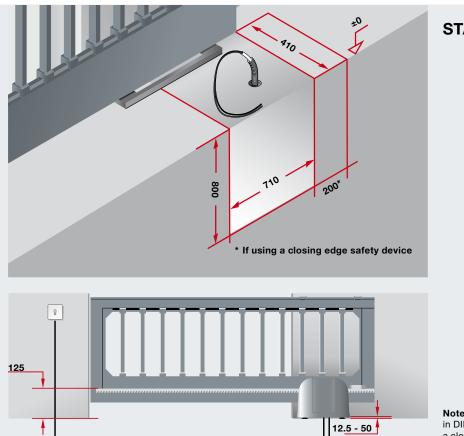
Sliding gate operators LineaMatic, STA 400

			BiSecur LineaMatic	BiSecur EineaMatic P	LineaMatic H	STA 400
Product description						
No. of parking spaces		●/max.6	●/max. 12	●/max. 12	●/>25	
Gate cycles (Open / Close) per day		Max. 12	Max. 25	Max. 25	Max. 50	
Suitable for:	Suitable for commercial use		-	-	•	•
	Door height up to max.		2000 m	2000 mm	2000 mm	3000 mm
	Door width up to max.		6000 mm	8000 mm	10000 mm	17000 mm
	Door weight up max.:	For bottom-guided gates	300 kg	500 kg	800 kg	2500 kg
		For self-supporting gates	250 kg	400 kg	600 kg	1800 kg
Operator data	Motor		24 V DC gear drive			1-phase current gear drive
	Mains voltage		230 V – 240 V AC			
	Pull and push force		650 N	1000 N	1200 N	2000 N
	Peak force		800 N	1200 N	1400 N	2300 N
	Standby			<7 watts		< 7 watts
	Housing		Zinc diecast/weather-resistant plastic			Weather-resistant plastic
	Temperature range		–20 °C to +60 °C			–20 °C to +60 °C
	Protection category		IP 44			IP 65
Control electronics	Control integrated in operator housing		•	•	•	•
	Power limit (adjustable)		•	•	•	•
	Soft start and soft stop (adjustable)		•	•	•	•
	Magnetic limit switch		•	•	•	
	Electronic door position sensor					•
	Integrated automatic timer		•	•	•	•
	Passage of pedestrians programmable		•	•	•	•
	Number of lockable safety devices		3	3	3	3
Equipment	Hand transmitter (868 MHz)		4-button hand transmitter HS 4 BS (black)			
	Receiver (868 MHz)		Uni-directional receiver HE 3 BiSecur for the impulse and partial opening functions (status message not possible).		Without remote control!	Without remote control!
	Photocell (only in versions SK)		One-way photocell EL 301			
	Warning light (only in versions SK)		LED warning light SLK, yellow, for floor and wall fitting			-

Mains connecting lead	230 V, NYY 3 × 1.5 mm ² (on-site)	230 V, NYY 3 × 1.5 mm² (on-site)
Additional connection cable	All cables underground NYY, e.g. 5 × 1.5 mm ²	All cables underground NYY, e.g. 5 × 1.5 mm ²
Foundation dimensions	Min. 440 × 300 × 800 mm (frost resistant)	710 × 410 × 800 mm (frost resistant)
Connecting lead	See the figure for position of tube	
Lay all cables separately!		



LineaMatic



STA 400

0 - 42

All dimensions are minimum dimensions Dimensions in mm

4

Note: In order to comply with the requirements in DIN EN 13241, we recommend using a closing edge safety device.



Experience Hörmann Quality

For every application involving new construction and modernisation

Hörmann provides an excellent basis for comprehensive planning. Carefully matched solutions offer you the very best in perfectly designed products for every area.

Garage doors

Optimally match your personal architectural style: up-and-over or sectional doors made of steel, timber or grp.

Door operators

Enjoy extra convenience and break-in-resistant security: Hörmann operators for garage doors and entrance gates.

Entrance doors

Our comprehensive entrance door ranges include models that fit almost every need and requirement.

Steel doors

Sturdy doors for your entire home, from basement to roof.

Frames


Choose from our comprehensive range of products for new construction, expansion and modernisation.



Sectional garage doors



Entrance doors



Steel doors

www.hormann.co.uk

Hörmann: Quality without Compromise



Hörmann KG Amshausen, Germany



Hörmann KG Dissen, Germany



Hörmann KG Werne, Germany



Hörmann KG Antriebstechnik, Germany

Hörmann KG Eckelhausen, Germany



Hörmann Genk NV, Belgium





Hörmann KG Freisen, Germany

Hörmann KG Brandis, Germany

Hörmann Alkmaar B.V., Netherlands





Hörmann KG Brockhagen, Germany

Hörmann KG Ichtershausen, Germany



Hörmann Beijing, China

Hörmann Tianjin, China

Hörmann LLC, Montgomery IL, USA



Hörmann is the only manufacturer worldwide that offers you a complete range of all major building products from one source. We manufacture in highly-specialised factories using the latest production technologies. The close-meshed network of sales and service companies throughout Europe, and activities in the USA and China, make Hörmann your strong partner for first-class building products, offering "Quality without Compromise".

GARAGE DOORS **OPERATORS** INDUSTRIAL DOORS LOADING EQUIPMENT HINGED DOORS DOOR FRAMES



Hörmann (UK) Ltd, Gee Road, Coalville, Leicestershire LE67 4JW Phone (01530) 513000, Fax (01530) 513001